

INDUSTRIAL C66 3-ROUND LIQUID CARTRIDGE HOUSINGS



Pentair* Industrial* C66 3-Round Liquid Cartridge Housings give the versatility of choosing cartridges for the needed flow rates, chemical compatibility and particle retention. The C66 accommodates three elements in 20", 30" or 40" (508, 762, 1,016 mm) lengths.

FEATURES/BENEFITS

Flow rates to 60 gpm (227.1 Lpm) 150 (10.3 bar) and 300 PSI (20.7 bar) pressure rating

Carbon or Stainless Steel construction

Zinc-plated quick-swing closure with eye nuts 300 PSI (20.7 bar) housing has a slip and blind flange lid Buna-N lid seal

316 Stainless Steel cup and spring

Differential, drain, and vent ports Adjustable support legs Two-part epoxy paint inside and outside on carbon steel housings 316 Stainless Steel center guide post Made to accept double open end cartridges (DOE) or 222 style with closed top cap*

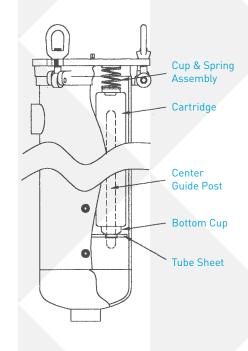
APPLICATIONS

assemblies

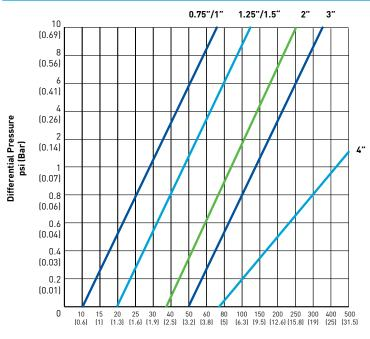
Commercial General Industrial

OPTIONS

Duplexing for continual flow during maintenance Higher pressure rating 226 style cartridge compatibility Fin style top ASME Code U or UM



PRESSURE DROP VS FLOW RATE



Flow Rate – gpm (Lpm)

DIMENSIONS

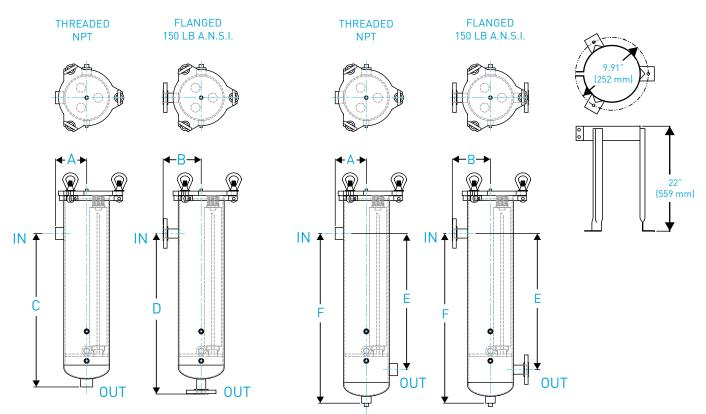
HOUSING	CARTRIDGE QUANTITY	CARTRIDGE LENGTH	CONNECTION SIZE (IN.)	METRIC	DIMENSIONS					
					А	В	С	D	E	F
C66	3	20"	1	IN	4.5	5.5	22.1	23.2	19.6	24.5
				ММ	114	140	562	589	499	622
			1.25	IN	4.6	5.6	22.3	23.4	19.9	25.0
				ММ	118	143	565	594	505	635
			1.5	IN	4.7	5.7	22.5	23.4	20.0	25.3
				ММ	119	145	572	595	508	641
			2	IN	4.7	5.7	22.6	23.4	20.3	26
				ММ	119	145	573	595	514	660
			3	IN	4.8	5.8	22.9	23.8	20.9	27.0
				ММ	122	148	581	603	530	686
		30"	1	IN	4.5	5.5	32.1	33.2	29.6	34.5
				ММ	114	140	816	843	753	876
			1.25	IN	4.6	5.6	32.3	33.4	29.9	35.0
				ММ	118	143	819	848	759	889
			1.5	IN	4.7	5.7	32.5	33.4	30.0	35.3
				ММ	119	145	826	849	762	895
			2	IN	4.7	5.7	32.6	33.4	30.3	36
				ММ	119	145	827	849	768	914
			3	IN	4.8	5.8	32.9	33.8	30.9	37.0
				ММ	122	148	835	857	784	940
		40"	1	IN	4.5	5.5	42.1	43.2	39.6	44.5
				ММ	114	140	1,070	1,097	1,007	1,130
			1.25	IN	4.6	5.6	42.3	43.4	39.9	45.0
				ММ	118	143	1,073	1,102	1,013	1,143
			1.5	IN	4.7	5.7	42.5	43.4	40.0	45.3
				ММ	119	145	1,080	1,103	1,016	1,149
			2	IN	4.7	5.7	42.6	43.4	40.3	45.8
				ММ	119	145	1,081	1,103	1,022	1,162
			3	IN	4.8	5.8	42.9	43.8	40.9	47.0
				ММ	122	148	1,089	1,111	1,038	1,194

All dimensions are approximate. Dimensions are for carbon steel configurations.

STYLE A - BOTTOM OUTLET

STYLE B - SIDE OUTLET

ADJUSTABLE LEGS

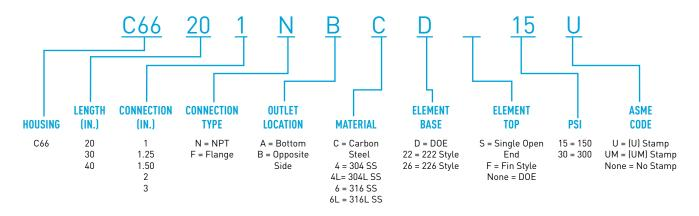


ORDERING INFORMATION

To create your ordering part number, use the part number configurator below. *Custom configurations available. Please contact customer service.*

HOUSING EXAMPLE: C66201NBCD15U

C66 housing (C66), 20" length (20), 1" (1), NPT connection (N) Outlet location on opposite side (B), Carbon steel (C), Double open ended element (D) 150 psi (15), ASME Code (U) Stamp (U)



Note: If DOE, it is only required once in the part number and will specify both top and base. Cartridges are not included but must be specified as to the type using when ordering the housing. Carbon steel not recommended for water use as the epoxy coating is not designed as a corrosion inhibitor.



WATER OUALITY SYSTEMS 5730 NORTH GLEN PARK ROAD, MILWAUKEE, WI 53209 P: 262.238.4400 | F: 262.238.4404 PENTAIRINDUSTRIAL.COM CUSTOMER CARE: 800.279.9404 | tech-support@pentair.com © 2015 Pentair Residential Filtration, LLC. All rights reserved. *For a detailed list of where Pentair trademarks are registered, please visit waterpurification.pentair.com. Pentair trademarks and logos are owned by Pentair, Inc. or its affiliates. Third party registered and unregistered trademarks and logos are the property of their respective owners. 4003023 Rev D DE14